
Arpool Dawn Specification Sheet

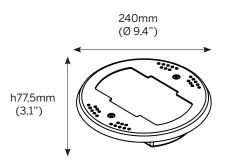




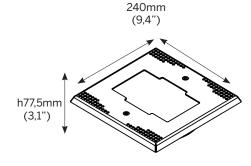
Ordering Information							
Model	Installation	Finish	Power	Color Temp.	Ontics	Voltage	Options
ALD	TMR TMS	P M B	L	30 40 RGBW	EL EG	12 24	C* C6 C9 C20

UL STD 676 swimming pool rated CSA C22.2#89 swimming pool rated **IP68**

TRIM ROUND



TRIM SQUARE



LUMINAIRE FEATURES

Design and Application

- Installation depth max. up to 5m (16')
- Max tile thickness 25mm (1")
- Trim flange overlap 10mm (0,4")
- DMX, DALI, 0-10V compatible (remote)
- Wall installation
- Large hotel pools

Performance

- IK10, Tempered glass, crystal clear
- Chlorine and saline environment
- Stainless Steel type 316L, marine grade
- Qualicoat class 1 paint protection
- Galvanic current protection (installation housing)
- Thermal fold back technology
- Lifetime TM-21 @80C L80(10K)=60500h
- Supplied with oil and water resistant 3m (10') feed cable as standard
- Operating temperature from -25°C (-13°F) to 40°C (104°F)*-25°C (-13°F) in conditions without water
- CRI: > 85
- 3 Step MacAdam

Safety

- Remote power supply
- Low voltage operation
- Recessed installation

Sustainabilty

Recyclable material

POWER SUPPLIES

List of proposed power supplies that are to be ordered separatelly. Please click <u>link</u> for list of available drivers

Click here for voltage drop and distances.

ORDERING INFORMATION

Application/Dimensions

- TMR = Ø240mm x Ø240mm x 77.5mm (9.4"ø x 3.1")
- TMS = 240mm x 240mm x 77.5mm $(9.4" \times 3.1")$

Finish

- P Stainless steel polished
- M Stainless steel sandblast matte
- B Painted black

Power - delivered lumen output

- L 35W 3000/4000K, 2900 lm
- L 35W RGBW (W 4000K)

Color Temperature

- 30 3000K
- 40 4000K
- RGBW (W 4000K)

Optics

- EL Eliptical 15x120°
- EG Eliptical Asymmetric -15°x120° x 15°tilt

- 12 12VDC fixture voltage
- 24 24VDC fixture voltage

- C standard feed cable 3m (10')
- C6 luminaire supplied with 6m (20') feed cable
- C9 luminaire supplied with 9m (30') feed cable
- C20 luminaire supplied with 20m (65') feed cable

Installation housing

- AL370 concrete installation
- AL370SS stainless steel installation
- AL370LM liner pool installation

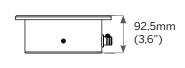
International: +385 52 255 324 info@filixlighting.com Europe/GmbH: info@filixlighting.com Europe MENA: info@filixlighting.com

North America: filixlighting-usa.com info@filixlighting.com

Installation housing - AL370 *fits 2m (6.6') cable Concrete Pool Installation

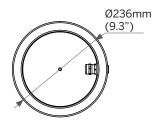


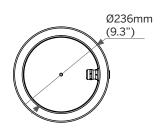
(3,6")



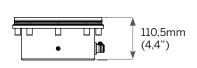








Installation housing - AL370LN *fits 2m (6.6') cable Liner Pool Installation







International: +385 52 255 324 filixlighting.com info@filixlighting.com Europe/GmbH: info@filixlighting.com Europe MENA: info@filixlighting.com

North America: filixlighting-usa.com info@filixlighting.com