# Arpool L

h77,5mm

(3,1")

h77,5mm

(3,1")

Specification Sheet





#### **Ordering Information** Model Installation **Finish** Power Color Temp. Optics Voltage **Options** ΑL Р 30 C\* TMR L SP 12 40 TMS Μ Н FL 24 C6 RGBW W C9 C20 EL SE

. C E

# **UL STD 676** swimming pool rated CSA C22.2#89 swimming pool rated **IP68**

**TRIM ROUND** 

240mm

(Ø 9,4")

**TRIM SQUARE** 

240mm

(9,4")

# **LUMINARIE FEATURES**

#### **Design and Application**

- Installation depth max. up to 5m (16')
- Max tile thickness 25mm (1")
- Trim flange overlap 10mm (0,4")
- DMX, DALI, 0-10V compatible (remote)
- Wall installation
- Large hotel pools

### Performance

- IK10, Tempered glass, crystal clear
- Chlorine and saline environment
- Stainless Steel type 316L, marine grade
- Qualicoat class 1 paint protection
- Galvanic current protection (installation housing)
- Thermal fold back technology
- Lifetime TM-21 @80C L80(10K)=60500h
- Supplied with oil and water resistant 3m (10') feed cable as standard
- Operating temperature from -25°C (-13°F) to  $40^{\circ}\text{C} (104^{\circ}\text{F})^*$ -25°C (-13°F) in conditions without water
- CRI: > 85
- 3 Step MacAdam

# Safety

- Remote power supply
- Low voltage operation
- Recessed installation

■ Recyclable material

### Sustainabilty

#### **POWER SUPPLIES**

List of proposed power supplies that are to be ordered separatelly. Please click link for list of available drivers

Click here for voltage drop and distances.

#### ORDERING INFORMATION

#### Application/Dimensions

- TMR = Ø240mm x Ø240mm x 77.5mm  $(9.4" \text{ø} \times 3.1")$
- TMS = 240mm x 240mm x 77.5mm (9.4" x 3.1")

#### **Finish**

- P Stainless steel polished
- M -Stainless steel sandblast matte
- B Painted black

Power - delivered lumen output

- L 35W 3000/4000K, 2625 Im
- H-65W 3000/4000K, 4400Im
- L 35W RGBW (W 4000K)
- H -65W RGBW (W 4000K)

# **Color Temperature**

- 30 3000K
- 40 4000K
- RGBW (W 4000K)

# **Optics**

- SP Spot 15°
- FL Flood 40°
- W Wide 70°
- EL Eliptical 15°x36°
- SE Eliptical 20°x120°

# Voltage

- 12 12VDC fixture voltage
- 24 24VDC fixture voltage

# **Options**

- C standard feed cable 3m (10')
- C6 luminaire supplied with 6m (20') feed cable
- C6 luminaire supplied with 9m (30') feed cable
- C20 luminaire supplied with 20m (65') feed cable

#### **Installation housing**

- AL370 TM
- AL370SS -Stainless steel installation
- AL370LN- Liner pool installation



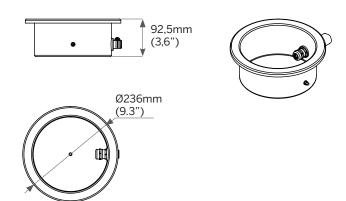
Europe/GmbH: info@filixlighting.com Europe MENA: info@filixlighting.com

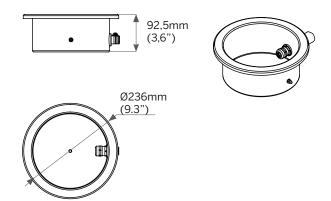
North America: filixlighting-usa.com info@filixlighting.com

FILIX

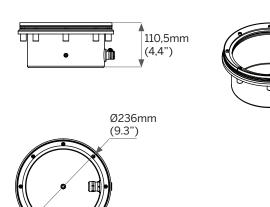
Installation housing - AL370 \*fits 2m (6.6') cable Concrete Pool Installation

Installation housing - AL370SS \*fits 2m (6.6') cable Stainless Steel Pool Installation





Installation housing - AL370LN \*fits 2m (6.6') cable Liner Pool Installation



 $International: +385\,52\,255\,324 \quad filixlighting.com$ 

info@filixlighting.com

Europe/GmbH: info@filixlighting.com Europe MENA: info@filixlighting.com

North America: filixlighting-usa.com info@filixlighting.com